Introduction to combinatorial optimization, modeling and complexity theory

I. Introduction to combinatorial optimization and graph theory

- 1. Basics of Operations Research; Graph theory: basic notions, simple graph algorithms, examples Connectivity,
- 2. Shortest path problems, Ford algorithm, Dijkstra, Bellman algorithms, scheduling
- 3. Flows in networks
- 4. Introduction to linear programming (LP), Modeling combinatorial problems through LP, solving PL through Excel solver, exercises

History...

Léonard EULER: 1707-1783
 Seven Bridges of Königsberg

Charles BABBAGE: 1791-1871(Ada LOVELACE: 1815-1852)

 Design of computers: Babbage sought a method by which mathematical tables could be calculated mechanically, removing the high rate of human error.

Alan TURING: 1912-1954

- The Turing machine
- Decrypting the Enigma code (Combinatorial),
- COLOSSUS: one of the first computers

History...

- Léonid KANTOROVITCH : 1912- 1986
 - a pioneer of linear programming... transport program,
 - Nobel price in economics (1975)
- Georges Bernard DANTZIG : 1914- 2005
 - Linear programming
- Paul ERDOS and Alfred RENYI
- Albert-Lazlo BARABASI, Claude BERGE, Ken APPEL and Wolfgang HAKEN,
- Jack EDMONS, Bernard Roy, Paul ROBERTSON and Neil SEYMOUR, Robert TARJAN

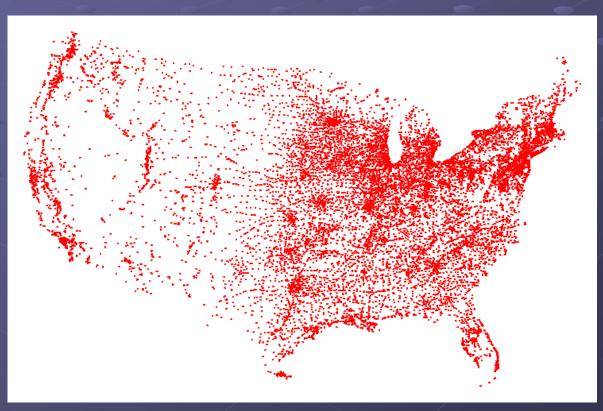
Some problems of Operations Research

Discrete combinatorial problems

- Travelling salesman problem,
- Minimum spanning tree
- Continuous combinatorial problems
 Linear programming,
- Random problems
 - Queuing theory
 - Equipment replacement
- Competitive situations
 - Game theory

Discrete combinatorial problems Travelling salesman problem

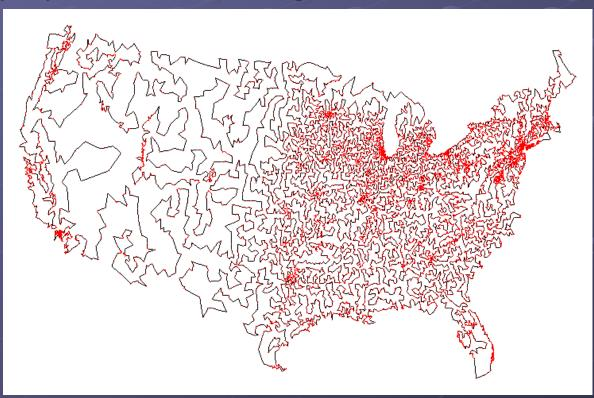
 TSP. Given a set of n cities and a pairwise distance function d(u, v), is there a tour of length ≤ D?



All 13,509 cities in US with a population of at least 500 Reference: http://www.tsp.gatech.edu

Discrete combinatorial problems Travelling salesman problem

 TSP. Given a set of n cities and a pairwise distance function d(u, v), is there a tour of length ≤ D?



Optimal TSP tour Reference: http://www.tsp.gatech.edu

Continuous combinatorial problems Linear programming

Example. Suppose that a farmer has a piece of farm land, say *A* square kilometers large, to be planted with either wheat or cereals or some combination of the two.

The farmer has a limited permissible amount F of fertilizer and P of insecticide which can be used, each of which is required in different amounts per unit area for wheat (F1, P1) and cereals (F2, P2).

Let S1 be the selling price of wheat, and S2 the price of cereals produced per unity of planted area (one square kilometer). If we denote the area planted with wheat and cereals by x1 and x2 respectively, then the optimal number of square kilometers to plant with wheat and cereals can be expressed as a linear programming problem:

maximize $S_1x_1 + S_2x_2$ (maximize the revenue) subject to:

$x_1 + x_2 \le A$	limit on total area)
$F_1x_1 + F_2x_2 \le F$	(limit on fertilizer)
$P_1x_1 + P_2x_2 \le P$	(limit on insecticide)
$x_1 \ge 0, x_2 \ge 0$	(cannot plant a negative area)

Random problems

Queuing theory

applications to (internet) network congestion;
 ordering the take-off of aircraft.

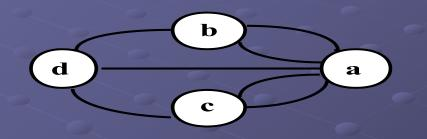
 Equipment replacement
 Deciding the replacement date for equipments with given failure probability.

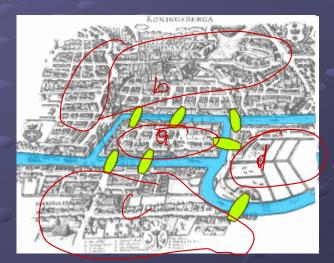
Game theory

Game theory

In mathematics, game theory models strategic situations, or games, in which an individual's success in making choices depends on the choices of others (Myerson, 1991).

Why using graphs?





Seven bridges of Königsberg

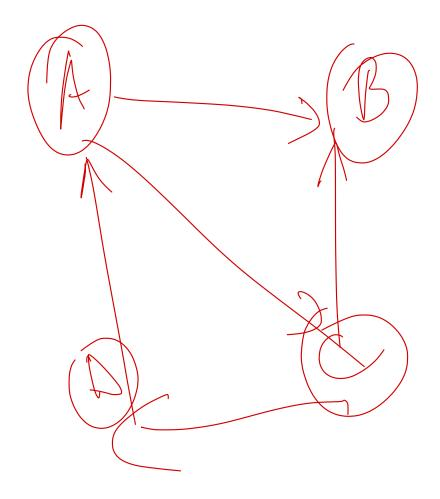
Given the above graph, is it possible to construct a path (or a cycle, i.e. a path starting and ending on the same vertex) which visits each edge exactly once?

Directed Graphs, undirected graphs
Walks/chains, cycles, paths, directed paths, cocycles,
Particular graphs
Independent set, clique...

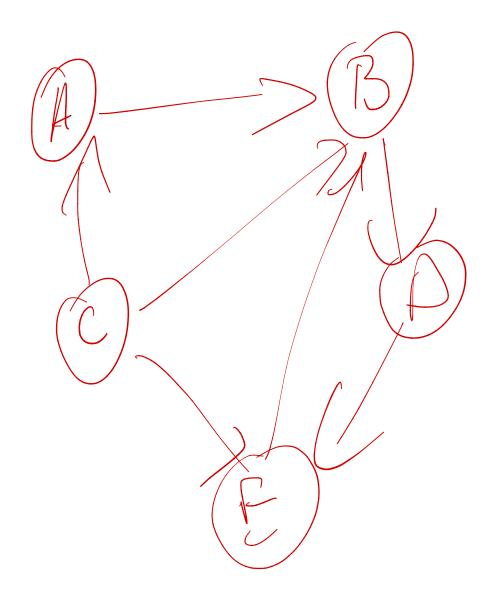
• A directed graph or digraph is a pair G = (X, U) of:

- a set X, whose elements are called vertices or nodes,
- a set U of ordered pairs of vertices, called arcs, directed edges, or arrows.
- It differs from an ordinary, or undirected graph in that the latter one is defined in terms of edges, which are unordered pairs of vertices.
- A valuated graph is G = (X, U, v) where (X, U) is a graph and v an application from U to R (real numbers).

Successors, predecessors, vertex degrees...

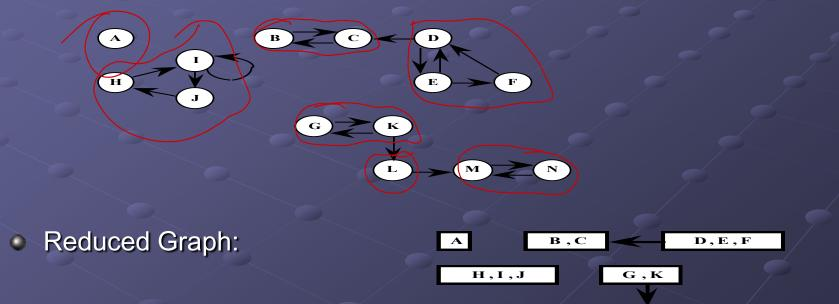


- A walk (chain) is an alternating sequence of vertices and edges, beginning and ending with a vertex, where each vertex is incident to both the edge that precedes it and the edge that follows it in the sequence, and where the vertices that precede and follow an edge are the end vertices of that edge. A walk is closed if its first and last vertices are the same (called a cycle), and open if they are different (called a path).
- A trail is a walk in which all the edges are distinct;
- The length / of a walk is the number of edges that it uses.
- A directed path is when edges "have the same orientation"
- A directed cycle: without the arrows, it is just a cycle.
- A path is simple (resp. elementary), meaning that no vertices (resp. no edges) are repeated.
- A graph is acyclic if it contains no cycles;
- A path or cycle is Hamiltonian (resp. Eulerian) if it uses all vertices (resp. edges) exactly once.



Connectivity

- Simple **Connectivity**: connected component
- Strong Connectivity: strong connected component



M,N

Connectivity and strong connectivity relations

 An equivalence relation is a binary relation on a set that specifies how to split up (i.e. partition) the set into subsets such that every element of the larger set is in exactly one of the subsets.

reflexive, symmetric and transitive.

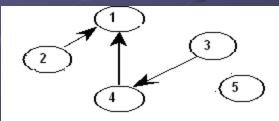
 equivalence class of x in E, denoted R(x), is given by: R(x)={y: xRy}.

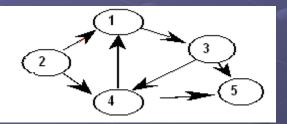
What can-we say about connectivity and strong connectivity relations?

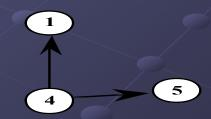
Associated graphs

Subgraph, spanning subgraph,

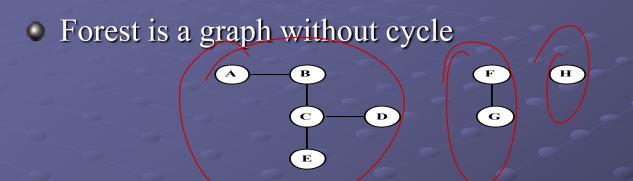
- Induced subgraph
- Complementary graph



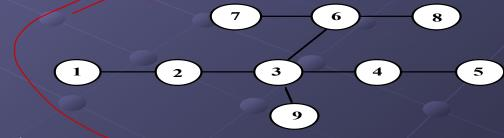




Particular Graphs



• Tree is a connected graph without cycle



Spanning tree



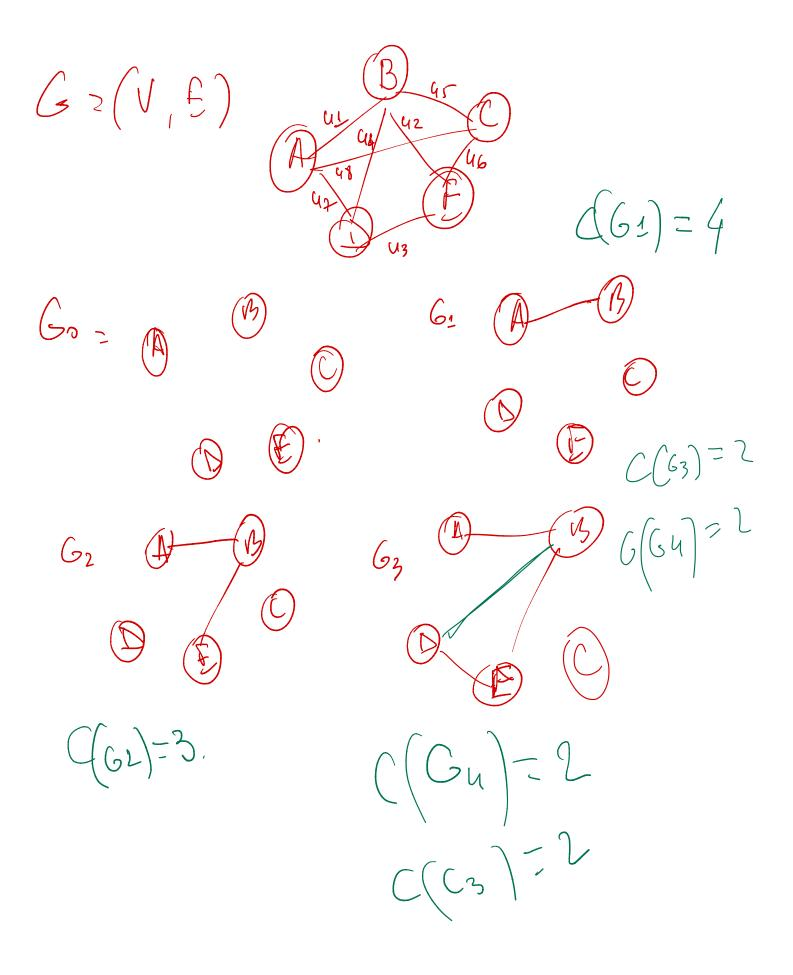
Let G be a non oriented graph with n vertices and m edges. The edges of G are noted u1, u2 .. um. Gi=(V, Ei), is the graph created with the edges u1, u2 .. ui. Let us write : G0= (V, Φ).

Question 1. How many connected components of G0 are there ? Question 2. Let us note C(Gi) the number of connected components of Gi. Show that

C(Gi) = C(Gi-1) or C(Gi) = C(Gi-1) - 1.

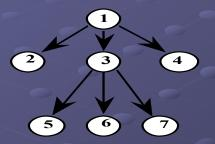
Question 3. Interpret the case where C(Gi) = C(Gi-1), then the case where C(Gi) = C(Gi-1) - 1.

Question 4. Show that a connected graph has at least n-1 edges. Question 5. Show that a graph without any cycles has at the most n-1 edges.

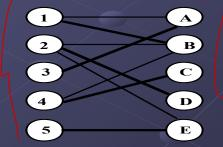


Particular Graphs

In graph theory, an arborescence is a directed graph in which, for a vertex v called the root and any other vertex u, there is exactly one directed path from v to u.

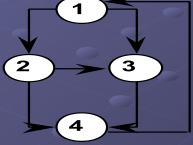


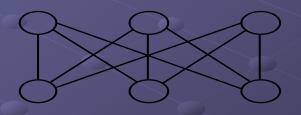
A bipartite graph is a graph whose vertices can be divided into two disjoint sets U and V such that every edge connects a vertex in U to one in V;

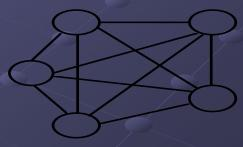


Particular Graphs

In graph theory, a planar graph is a graph which can be embedded in the plane, i.e., it can be drawn on the plane in such a way that its edges intersect only at their endpoints.





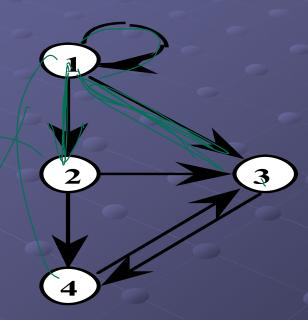


Graph of 3 entreprises ()

Complete Graph of 5 vertices ()

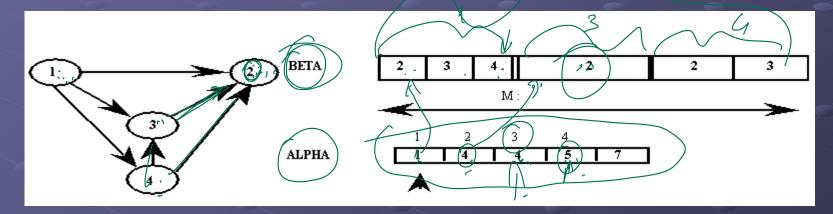
Coding a graph

• Adjacency Matrix



Coding a graph Nysai i Ka posoudhealt an [Beta [depulari]], Beta [depulari]

• Successor queue β and α



Exercise: Write an algorithm which allows the passage from the successor queue to the adjacency matrix.

Algorithm's evaluation (I)

 An algorithm: a set of instructions describing how some task can be achieved or a problem can be solved.
 A program is the computational implementation of an algorithm.

 Any algorithm is composed of two main stages: initialization and computing one

The complexity parameter is the size data n (binary coding).

Definition:

Let be n>0 and T(n) the running time of an algorithm expressed in terms of the size data n, T(n) is of O(f(n)) iff $\exists n_0$ and some constant c such that:

 $\forall n \ge n_0$, we have $T(n) \le c f(n)$. If f(n) is a polynomial then the algorithm is of polynomial complexity.

Study the complexity in the worst case.

Algorithm's evaluation (II) example

Given N numbers $a_1, a_2, ..., a_n$ in {1,..., K}. The algorithm MIN finds the minimum value. **Algorithm MIN** Begin for i=1 to n read a_i; B:=a₁, j:=1; for i=2 to n do : if $B \neq 1$ then j:=n; elseif a_i < B then begin i:=i; $B:=a_i;$ end; write : the min value is a_i; End.



Exercice 1:

Prove KOENIG's lemma : it is always possible to extract, from a (directed) path going from i to j, a simple path going from i to j.

Exercice 2 :

Which methods would you suggest to code a graph using a computer ?

Exercice I :

Prove KOENIG's lemma : it is always possible to extract, from a (directed) path going from i to j, a simple path going from i to j.

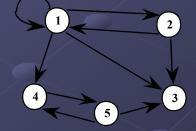
Mobi mumme charpene te vruges. L= L+L de te gete ave vouge mono i ve juine $N_{1}, S, K=1, (i) - (j) \cdot (j)$ K=p. hiptize: ne colouve le peteri Sp mund te bejone exstrat te me urupe nee i me j te thjesuty. Stenorme my 14 mp rumpe nee i we je ma patri pri Np.S. 14 eshti e threshte V. Aps jo, 3 Ape myse & ape e cito Kolopme 2 here : 12-11.0. l. Re est - 27 M2 polivolet hipoteso y= Mither and i bi J. Me gjetosi S. 1922 J. J. mp. inge e threste



Exercice :

Two methods for coding a graph using a computer are the following : the adjacency matrix A and the successor queue with the tables ALPHA1, ALPHA2 and BETA. The associated matrix est defined by : A = (aij) with aij = 1 if the edge (i,j) belongs to U and aij =0 otherwise. The successor queue BETA is the successor table, with the successors of the vertex I located between the addresses ALPHA1(I) and ALHPA2(I) in the table BETA, (in the lecture only one table ALPHA was seen).

Determine the tables A, ALPHA and BETA for the following graph :



K K O 1 1 0 0 0 2 1 0 0 0 \bigcirc (<u>ι</u> Θ \bigcirc \bigcirc Succ(4): BG2 B3], BG2 53-1] B2 Beto = [1, 2, 3, 4, 1, 3, 5) 3, 4 [x20epho=11,5,7,7,8,10 SICC(1) = B[a[1]], B[a[2]-1] Succ (3) 2/B[23, B[25-1]]

Exercises (III)

- Determine the number of edges of a complete undirected graph with n vertices.
- Explain why, if G=(X,E) is an undirected graph without any loops, the sum of the degrees is equal to two times the number of edges of the graph.

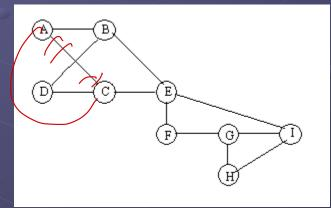


- An independent set or stable set is a set of vertices in a graph no two of which are adjacent. The size of an independent set is the number of vertices it contains (α(G)).
 - A maximal independent set is an independent set such that adding any other node to the set forces the set to contain an edge.
- A clique in an undirected graph G, is a set of vertices V, such that for every two vertices in V, there exists an edge connecting the two. e



A clique in a graph G corresponds to a stable in its complementary graph and vice-versa.

 Some graph G is called c-chromatic if its vertices can be colored with c colors such that no two adjacent vertices have the same color. Similarly, an edge coloring assigns a color to each edge so that no two adjacent edges share the same color.



Conjecture of 4 colors (1875 Pertersen) : "all planar graphs are 4-chromatic"

Four colors theorem





Bipartite graph and bicoloration

Minimum cost spanning tree

Bipartite graph and bicoloration (I) Algorithme BIPAR(G): +3{-1- Initialisation} Read a connected graph G=(X,U); {initially, no vertex is coloured} o la l' o la l' o la colour the vertex 1 in red; H_{V} initialise the boolean variable BIPARTI to TRUE. {-2- Examination of the coloured vertices} While a non examined, coloured vertex i exists do Begin If i is red then for each neighbour j of i do Begin if j is red then BIPARTI=FALSE if j is non coloured then colour j in green End else { i is therefore green } for each neighbour j of i do Begin if j is green then BIPARTI=FALSE

End

End

{-3- Exiting the algorithm} : If BIPARTI = TRUE then write "G is bipartite", else "G is not bipartite".

if j is non coloured then colour j in red

JCobr JK 1 6 0 0 0 1 1 A

Bipartite graph and bicoloration (II)

Question 1: Apply the algorithm to the graphs G1 et G2. Show the colours for each iteration of the loop.

2)

Question 2: We shall code the graph G=(X,U) using the associated matrix A, in other words if (i,j) is an edge of the graph, then aij = aji =1, otherwise aij =0.

- (a) Which extra tables will be necessary for BIPAR(G)?
- (b) What is the resulting complexity of the algorithm ? Explain.
- Question 3: Propose, in detail, a better data structure. What does the complexity become ? Explain.
- Question 4: (This question is independent of the algorithm) Show that a graph is bipartite if and only if it is bicolourable.
- Question 5: (This question is independent of the algorithm)

Show that a bipartite graph contains no cycle which has an odd length.

Question 6: What are the properties of vertices coloured in red and green during the algorithm. Explain. Where does the fact that the graph is connected come into play ?

Question 7: Prove the validity of the algorithm. Deduce the reciprocal of question 5 in the case of connected graphs.

Ne fund te algoritmit mbi nje graf te lidhur, lab Myje estite e njegroscer. Saposegne que me land te dépositant 3 up agre i qu'anax esute météoreur. nepense suppi crute i vidhur (olla i papriceitar) 7 nje vrape nge nye 1 ve nyjen i (M) Dake pershkuar vete vrape apa 1 Objet i Henogme me K. hypen e fundit te usprosur.

Shunogeme ve p possavablerin e Kve M. (M) (M)Espanisht que p. nuk quite e hffivosur. Signisht que p. nuk quite e hffivosur. Por, gete examinimit te units Kab te dubit te Kishim Megynosuv prithe fpinget dube perfinive dhe p. Koutredikte me Jaulin ge algoritumi ke quiener deri he fund Jaulin ge algoritumi ke quiener deri he fund Jaulin ge algoritumi ke quiener deri he fund

Biperti > FACS e=Kupe aft Varsti' ((1 ZKerpe çi'ft 3 app civel be pletizi telle. Lz Rehile Feb 1 Izpeshile tek Fupuke me plotin teke. SG muk emt 2-plesesh >

du pl A vruge pe fallon wa X Kpe Jundon be Ke my numer cift herpesh. Me ave gate ave voue je fillon no x due unbaron he te meter meter MO dougs do Shower Sht > erut Cift.



Gesute 2-ppesesh in huk 3 osap ukel en ppetist teke.

Q6. Veti: Juyge Vin gyge & Hige I uje vrage me gptin cift nge 1 vie c. K-> hermin i teremone K= D. Mype 1 crute c Kuge Vette jeur te vertiterare. V Supposition que retation pour le vertere por iterociónio K. due te poro una per upelen te verteto poro tua per K+1. pos iterociónit K+1. Sup 020 par ge grote iteracionite Kors dote examinaçãos Avident i me mervire te Kuge. Le fund te itéracionite do te

Minimum cost spanning tree (I)

KRUKSAL's algorithm determines a spanning tree of minimal cost. It shall be assumed that the costs are all distinct.

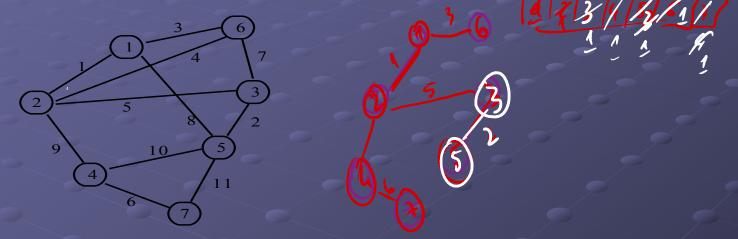
KRUSKAL

```
Index the edges in order of increasing cost: v (e1) \leq v (e2) \leq ... \leq v (em) \int \sqrt{2(mloc^m)}
For H: = 1, N do CONNEXE(H): =H;
\leq 1; (the subgraph is initially empty)
for L: = 1, M do
 {conventionally, the edge eL is written eL = [I, J] with I strictly smaller than J}
Start
                                                                                                                                                                                                                                                                                                                                                                                                                                                                                    \frac{2(h' !)}{p} 
                                              Start
                                                                                                                        set eL = [I, J];
                                                                                                                         If (CONNEXE(I) different to CONNEXE(J)) then
                                                                                                                         Start
                                                                                                                                                                                                  AUXI= CONNEXE(J);
                                                                                                                                                                                                  fK=[I, J] (fK is put into the subgraph)
                                                                                                                                                                                                  K:= K+1;
                                                                                                                                                                                                   For H: = 1, N do
                                                                                                                                                                                                   If (CONNEXE(H) = AUXI) then CONNEXE(H) := CONNEXE(I)
                                                                                                                                                                                                   End
                                               End
```

End

Minimum cost spanning tree (II)

Question 1: Run the algorithm on the graph above : draw the successive subgraphs and the eleven successive values of the CONNEXE table obtained before each iteration the outer loop.



Question 2: Evaluate the complexity of the algorithm in function of N and M. Two types of iterations in the loop shall be distinguished.

<u>Question 3</u> (this question is independent of the algorithm) *Reminder : this is the case where all the costs are distinct.*

Show that a spanning tree has a minimum cost iff the intersection of each cocycle of G and the tree contains the edge of minimum cost of this cocycle.

Question 4: Show that the algorithm determines the spanning tree of minimal cost.

